

# **SERIES LMIX22**

Magnetic incremental linear encoder with selectable resolution and optional reference signal



- With periodic index pulse or optional reference pulse
- Distance between sensor / magnetic tape of up to 2.0 mm
- Differential HTL or TTL Line Driver outputs
- Various resolutions at 4 edge triggering available (specified by order)
- Repeat accuracy +/- 1 increment
- Small sensor with integrated evaluation electronic (translator)
- Speed proportional output of the square wave signals

## LMIX22 - Magnetic incremental linear encoder with selectable resolution

#### **General**

Based on the proven LMIX2 linear encoder system, the linear encoder **LMIX22** was developed and offers two considerable advantages:

- 1. LMIX22 is available in many different resolutions
- 2. With optional reference pulse via magnetic angle (SN-007) or via a second magnetic tape track (SN-027)

Despite the small dimensions the evaluation electronic (translator) is integrated in the sensor head. Optionally, a vertically mountable LMIX22 variant is available. This must be specified as option "L" with the order.

Please note the following when ordering option "L": The position of the internal sensor board is displaced by 90°. So a horizontal mounting, respectively sensing is no longer possible!

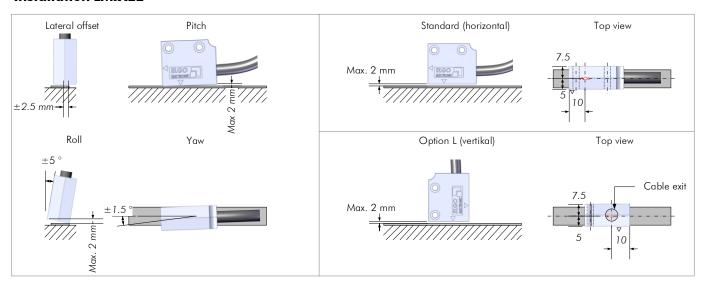
#### Version LMIX22-007

Instead of a periodical index pulse (channels Z / Z'), a single reference pulse (channels R / R') occurs at the position where the magnet angle MW-007 (accessorial part) is installed. See also graphical overview on last page.

### Version LMIX22-027

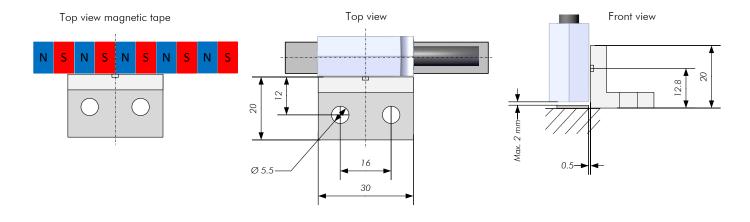
Instead of a periodical index pulse (channels Z / Z'), a single reference pulse (channels R / R') occurs at a desired position of the magnetic tape. In this case, a dual track magnetic tape (type MB20-50-10-2) must be used. The desired reference pulse position can be ordered by using the type designation of the magnetic tape. See also graphical overview on last page.

#### Installation LMIX22



## Installation magnetic angle MW-007 (Option 007)

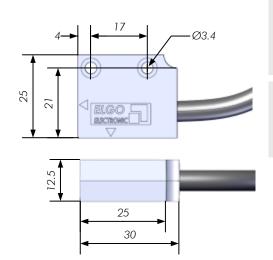
The magnetic angle must be centered to an arbitrary pole change (alignment by using the provided pole searcher film).



## **Technical specifications**

LMIX22	
Mechanical Data	
Measuring principle	Incremental
Repeat accuracy	+/- 1 Increment
Signal output	Speed proportional
System accuracy in µm at 20°C	+/- $(25 \mu\text{m} + 20 \mu\text{m}) \times L$ (L = measuring length in meter)
Distance from sensor to magnetic tape	max. 2.0 mm
Sensor housing material	Zinc die-cast
Maximum length of wire	5 V/5 V-TTL = 10 m 10 - 30 V / 10-30 V = 30 m 10 - 30 V / 5 V-TTL = 50 m
Weight	ca. 35 g without cable; cable approx. 60 g/m
Electrical Data	
Supply voltage	5 VDC or 10 30 VDC
Residual ripple	10 - 30 VDC: < 10 %
Power input	5 VDC: max. 200 mA 10 30 VDC: max. 150 mA
Speed	max. 4 m/s (at 10 μm resolution))
Output level	TTL Line Driver or HTL
Output channels	A, A',B, B', Z, Z' (optionally R, R')
Output frequency per channel at $10  \mu \text{m}$ resolution	TTL: max. 100 KHz at 4.0 m/s HTL: max.100 KHz at 4.0 m/s with an optional evaluation
Output current per channel	20 mA
Reference pulse R / R' (versions 007 & 027)	LMIX22-007: Output at position of the magnetic angle. LMIX22-027: Output at defined position of an additional magnetic tape track.
Index pulse Z / Z'	periodically every 5 mm
<b>Environment Conditions</b>	5
Storage temperature	-25 +85 °C
Operation temperature	-10 +70 °C (-25 +85 C on request)
Humidity	max. 95 %, non-condensing
Protection class	IP67

## **Dimensions**



#### **Order reference**

For orders, please use the following order code:

## A Version

000 = ELGO Standard

001 = First special version

007 = Reference pulse with magnetic angle (MW-007)

027 = Reference pulse on second magnetic tape track

## B Signal cable length in XX.X m (1.5 m Standard)

## **C** Resolution in μm

2N50 = 2.5

3N12 = 3.125

0005 = 5

0010 = 10

0020 = 20

0025 = 25

0040 = 40

0050 = 50

0100 = 100

0125 = 125

**0200** = 200

**0625** = 625

## D Supply / Output level

 $00 = 10-30 \, VDC / HTL$ 

01 = 10-30 VDC / TTL line driver

11 = 5 VDC / TTL line driver

## **E** Options

(Multiple nominations possible)

D1 = Connection D-SUB 9pol (standard)

D2 = Connection D-SUB 9pol (18-50 pin assignment)

D3 = Connection plug (MIX pin assignment)

**L** = Vertical position

## For Example:

LMIX22 - 000 - 01.5 - 2N50 - 00 - D1 AAA - BB.B - CCCC-DD-E

ELGO standard LMIX22 with 1.5 m sensor cable, 2.5  $\mu\rm m$  resolution, 10-30 VDC power supply / HTL output levels and standard connection by 9 pin D-SUB.

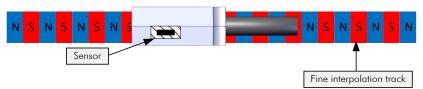
Your order:

#### Versions and differences

### Standard 000:

Standard, without reference pulse (single track tape)

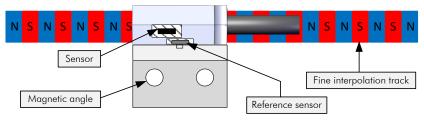
Magnetic tape: MB20-50-10-1-R



### Version 007:

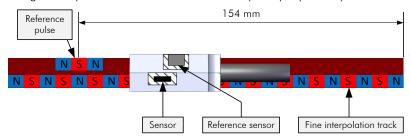
Reference pulse from magnetic angle (single track tape)

Magnetic tape: MB20-50-10-1-R



## Version 027:

Reference pulse from magnetic tape (dual track tape required) Magnetic tape: MB20-50-10-2-R-REF0154 (example position)



### **Accessories**

MB20-50-10-1-R Single track magnetic tape for LMIX22-000 and LMIX22-007

MB20-50-10-2-R Dual track magnetic tape for LMIX22-027 (with reference pulse track).

MW-007 1 magnetic angle with reference pulse for special version LMIX22-007

(Article No. 733282100)

End cap 10 mm 1 end cap (10 mm) for magnetic tape (Article No. 731031000)

2 end caps (10 mm) and two M3 screws, additional fixation in the radial End cap set 10 mm

and linear area as well as a protection of the magnetic tape

(Article No. 731031002)

AP1.0 Aluminum cover profile

FW2070 Guide carriage for LMIX22

FS2050-000-XXXX Guide rail for LMIX22 (incl. magnetic tape)

FS-1000 Guide rail without magnetic tape FBK80 Guide rail for magnetic tape BK80

Connection profile for the connection of FBK80 AFBK80

**POSU** Magnetic magnifying glass 15 x 15 mm

Document- No.: 799000406

Document-Name: LMIX22-000-FL-E 49-16

Subject to change - © 2016 ELGO Electronic GmbH & Co. KG **ELGO Electronic GmbH & Co. KG** Measure - Control - Position Carl - Benz - Str. 1, D-78239 Rielasingen

Fon:+49 (0) 7731 9339-0, Fax:+49 (0) 7731 28803 Internet: www.elgo.de, Mail: info@elgo.de

